# How are we feeling today?



# Planning for Learning Acceleration & Just-in-Time Interventions

Alaska Department of Education and Early Development January 23, 2024




# Mission, Vision, and Purpose

Mission	Vision	Purpose
An excellent education for every student every day.	All students will succeed in their education and work, shape worthwhile and satisfying lives for themselves, exemplify the best values of society, and be effective in improving the character and quality of the world about them.  - Alaska Statute 14.03.015	DEED exists to provide information, resources, and leadership to support an excellent education for every student every day.

# Strategic Priorities: Alaska's Education Challenge

#### **Five Shared Priorities:**

- 1. Support all students to read at grade level by the end of third grade.
- Increase career, technical, and culturally relevant education to meet student and workforce needs.
- 3. Close the achievement gap by ensuring equitable educational rigor and resources.
- 4. Prepare, attract, and retain effective education professionals.
- 5. Improve the safety and well-being of students through school partnerships with families, communities, and tribes.



education.alaska.gov/akedchallenge



## Agenda

Today, we are introducing content related to evidence-based interventions for mathematics

How do we create a plan to accelerate student learning?

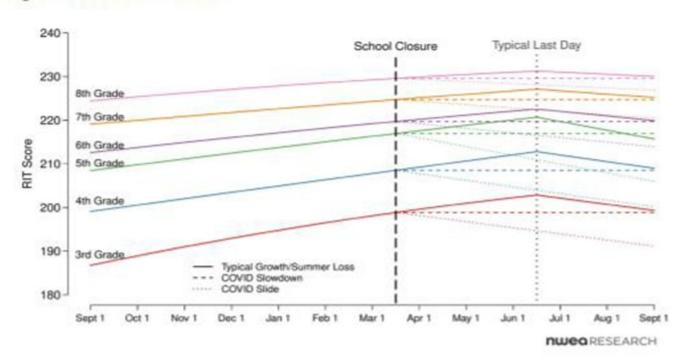
How do we accelerate student learning?

What other challenges should we anticipate as we plan to accelerate student learning?



# One study indicates that students experienced a learning loss of 50 percent in math...

Figure 1. Mathematics forecast

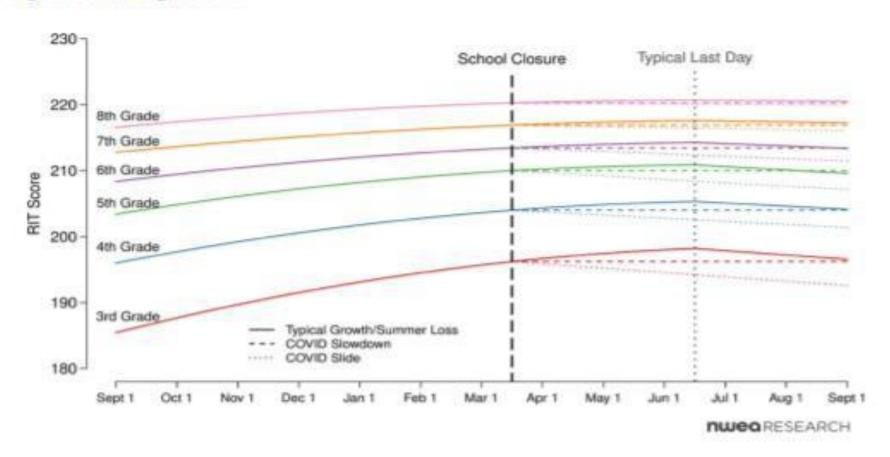


"[I]n mathematics, students are likely to show much smaller learning gains, returning with less than 50% of the learning gains and in some grades, nearly a full year behind what we would observe in normal conditions."



#### ..and 30 percent in reading.

Figure 2. Reading forecast



"Preliminary COVID slide estimates suggest students will return in fall 2020 with roughly 70% of the learning gains in reading relative to a typical school year."



#### We've historically tried to address learning loss in three ways.



**Retention:** Students that have fallen far behind their peers are retained and required to repeat an academic year of school.



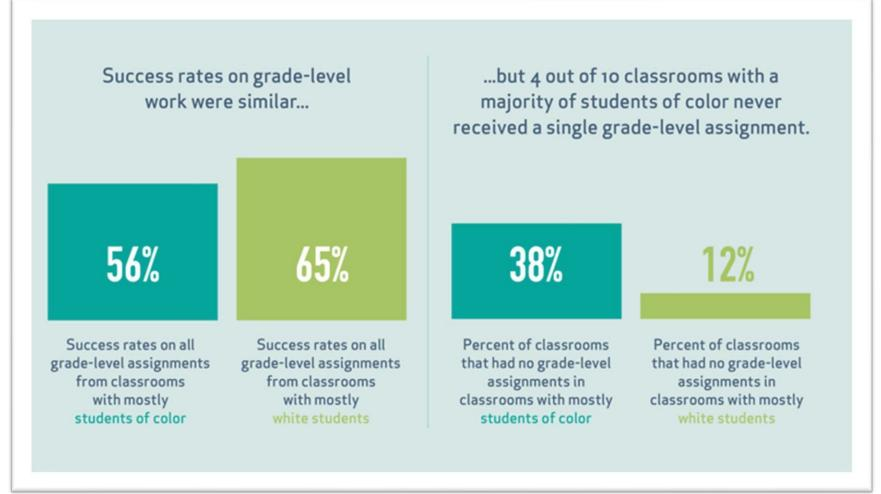
**Social Promotion:** Students continue with their age peers regardless of their academic performance.



**Remediation:** At a basic level, remediation (or reteaching) means "teaching again" content that students previously failed to learn.

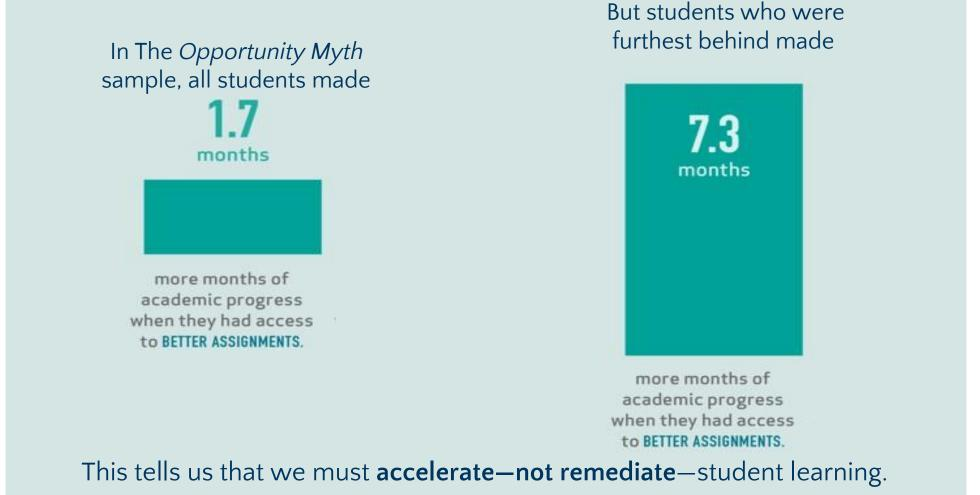


# When we gave students a chance to do grade-level work, they succeeded more than half the time.

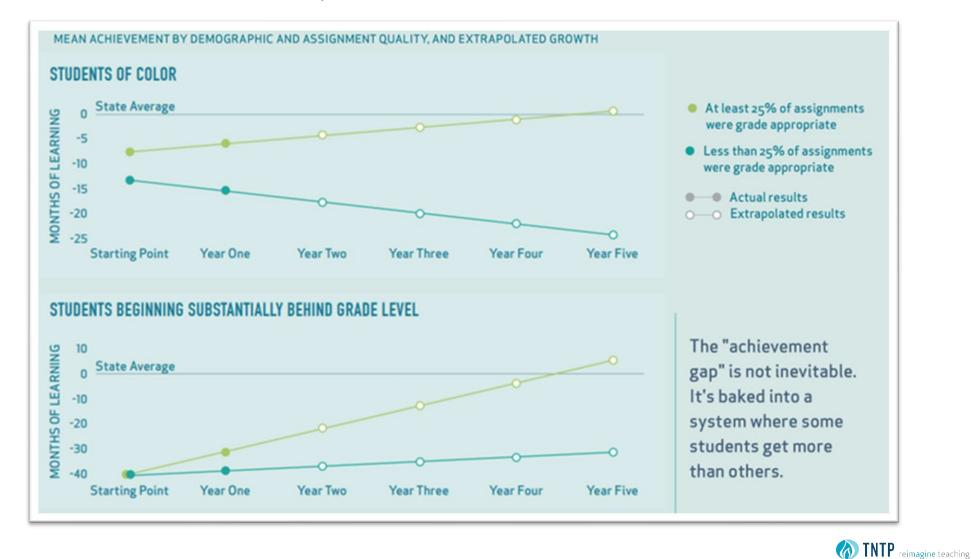




# Students who received more frequent access to grade-level content made significantly larger gains than their peers who did not.



# We're going to provide students access to grade-level work because we know they'll grow faster if we do so.



# Remediation in Practice: The long runway to grade-level content can widen the achievement gap.

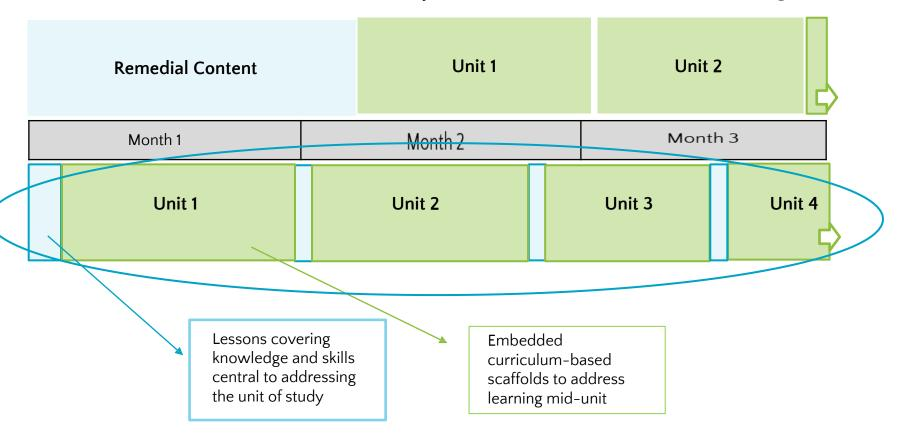
At a basic level, remediation (or reteaching) means reteaching content from previous units or grade levels that students previously failed to learn.

Remedial Content		Unit 1	Unit 2	Units
Month 1	Month 2		Month 3	Offics




#### Acceleration with Just-In-Time Intervention

Just-in-time intervention strategically prepares students for success in current grade-level content by providing targeted support for the most **critical**, **prerequisite content for upcoming units** of study. Previous grade-level concepts and skills are addressed, but always in the context of current learning.





#### **Accelerated Learning versus Remediation**




Remediation often focuses on drilling students on isolated skills that bear little resemblance to current curriculum. Activities connect to standards from years ago and aim to have students master content from years past.



Accelerated Learning strategically prepares students for success in current grade-level content. Acceleration readies students for new learning. Past concepts and skills are addressed, but always in the purposeful context of current learning.



#### Accelerated Learning with Just-in-Time Intervention



Accelerated Learning strategically prepares students for success in current grade-level content.

Acceleration readies students for new learning. Past concepts and skills are addressed, but always in the purposeful context of current learning.

- Analyze: Identify priority standards, skills, and content
- Diagnose: Unfinished learning on prerequisite and priority content
- Plan: Adapt instructional plans for just-in-time interventions.



#### Keys to Accelerating Learning through Just-in-time Intervention

**Prioritize the most critical prerequisite skills and knowledge** students will need to access that grade level content in upcoming units.

**Diagnose students' unfinished learning** on prerequisite content. Scope and deploy pre-unit assessments, preferably utilizing curriculum-based resources.

**Integrate just-in-time lessons** and supports in the scope and sequence to address unfinished learning on prerequisite content.

**Adapt schedule** to ensure ample time to support Tier 1 scope and sequence and to provide high-leverage Tier 2 & 3 intervention blocks for additional student support.

Train teachers and leaders to plan and execute just-in-time supports on critical content.

Monitor your students' progress.



#### **Common Math Intervention Pitfalls**

- 1. Remediation: Prioritizing below grade level content
- 2. Procedural Instruction: Focusing primarily on procedures to speed up instruction.
- 3. Tier I Fluency Focus: Prioritizing fluency practice at the expense of tier 1 instructional time



Common Math Intervention Pitfalls #1. Remediation: Prioritizing below grade level content

"I can't teach this fourth-grade until I know my students have mastered all of the 3<sup>rd</sup> grade content"

#### Instead...

Prioritize the most critical prerequisite skills and knowledge for each topic that students need now. Strategically add lessons or interventions to focus on critical skills and knowledge that are genuinely prerequisites, other content can be masted while studying grade-level content.



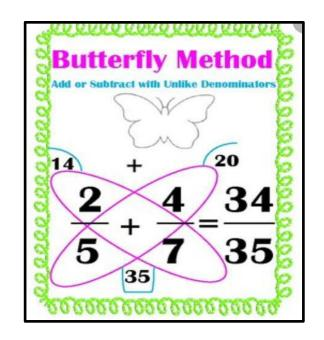
#### Common Math Intervention Pitfall #2.

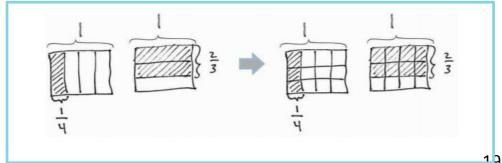
**Procedural Instruction:** focusing on procedures to speed up instruction.

"I don't have enough time to teach conceptually. I need to model the quickest, easiest way to complete the problem so we can get through the content."

#### Instead...

Support teachers to teach conceptually, aligned to the full standard. Often, popular procedural tricks or shortcuts can slow student progress in later grades.









# Common Math Intervention Pitfall #3 Tier 1 Fluency Focus: Prioritizing fluency practice at expense of tier 1 instruction

"Students don't know their math facts yet so they're not ready for this grade-level instruction. We need to get caught up on math facts so we can prevent mistakes and get to grade level content."

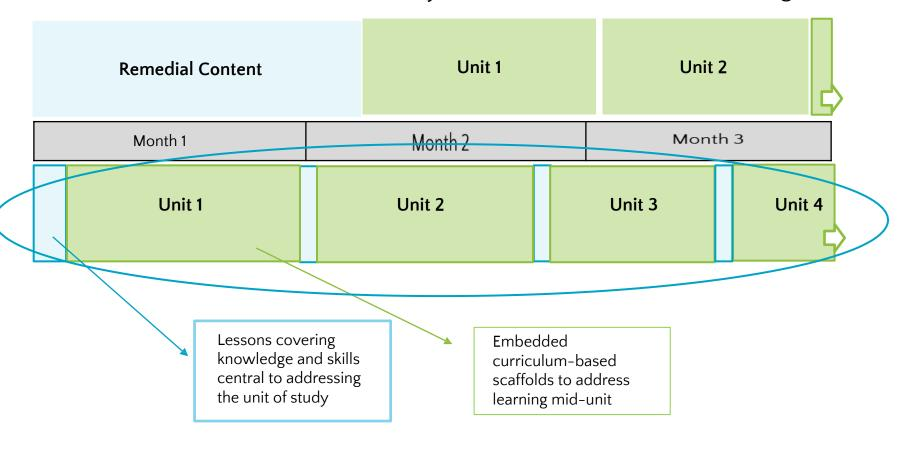
#### Instead..

Analyze student work. Often, students don't need to master math facts before tackling grade level work. If fluency gaps are present, adjust short, in-class fluency sequence in response to data and/or provide additional fluency practice in tier 2 or tier 3 interventions blocks.



#### Acceleration with Just-In-Time Intervention

Just-in-time intervention strategically prepares students for success in current grade-level content by providing targeted support for the most **critical**, **prerequisite content for upcoming units** of study. Previous grade-level concepts and skills are addressed, but always in the context of current learning.





TNTP reimagine teaching

1.7D

# Prioritize most critical prerequisite skills and knowledge for each topic that students need now

A STORY OF UNITS – TEKS EDITION Module Overview 2 • 2

#### **Geometry and Measurement**

The student applies mathematical process standards to select and use units to describe length, area, and time. The student is expected to:

2.9A	find the length	of objects using concret	te models for standard units of length;				
2.9B	describe the inv	erse relationship betwe	een the size of the unit and the number of units needed				
2.9C	represent						
2.9D	determin sticks, o	Foundational Standards					
2.9E	deterr	The student is expected to:					
Founda	tion	1.7A	use measuring tools to measure the length of objects to reinforce the continuous nature of				
The stude	nt is ex		linear measurement;				
1.7A	use n linear	1.7B	illustrate that the length of an object is the number of same-size units of length that, when				
1.7B	illustrate laid end-t		laid end-to-end with no gaps or overlaps, reach from one end of the object to the other;				
1 70	describe a	1.7D	describe a length to the nearest whole unit using a number and a unit.				

#### Focus Mathematical Process Standards

describe a

Mathematical Process Standards. The student uses mathematical processes to acquire and demonstrate mathematical understanding. The student is expected to:

- (C) select tools, including real objects, manipulatives, paper and pencil, and technology as appropriate, and techniques, including mental math, estimation, and number sense as appropriate, to solve problems;
- (E) create and use representations to organize, record, and communicate mathematical ideas;
- (F) analyze mathematical relationships to connect and communicate mathematical ideas;
- (G) display, explain, and justify mathematical ideas and arguments using precise mathematical language in written or oral communication.





#### **DIAGNOSE** student learning: Curriculum-embedded Assessments

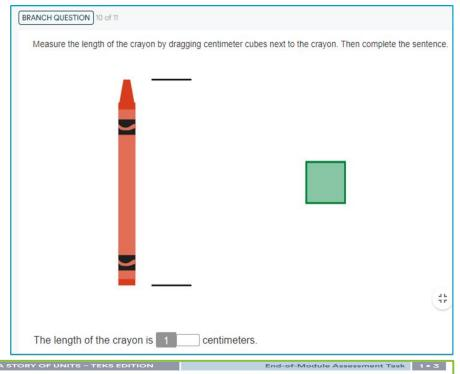


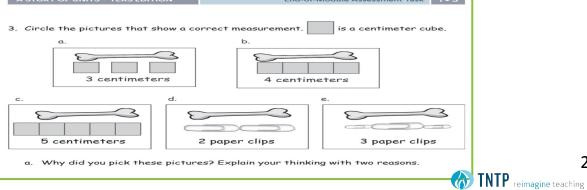
#### Eureka Math Equip.

Pre-module assessments that focus on essential pre-module knowledge necessary to tackle grade level content in the units

> Utilize Previous Grade-Level Resources

Grade 1, Module 3



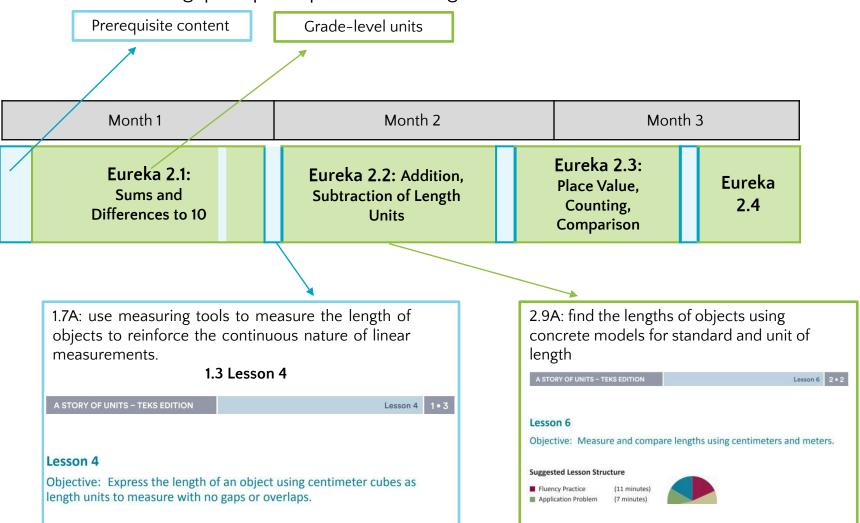




**Suggested Lesson Structure** 

### **Acceleration with Just-In-Time Intervention: Planning interventions**

Adjust scope and sequence to prioritize small, just-in-time interventions in units to address gaps in prerequisite knowledge and skills.



#### 1<sup>st</sup> grade JIT lesson – Prerequisite Skills Mini-lesson

T/S: 1 centimeter cube. T: Am I off to a good start?


1.7A: use measuring tools to measure the length of objects to reinforce the continuous nature of linear measurements. Name Maria 1.3 Lesson 4 A STORY OF UNITS - TEKS EDITION Lesson 4 1 • 3 Lesson 4 Objective: Express the length of an object using centimeter cubes as length units to measure with no gans or overlans A STORY OF UNITS - TEKS EDITION Lesson 4 Suggested Lesson Structure Concept Development (32 minutes) Materials: (T) Projector, new crayon (9 cm), unsharpened pencil (19 cm), small glue stick (8 cm), dry erase marker (12 cm), centimeter cubes (S) Bag with 20 centimeter cubes; bag with a new crayon, unsharpened pencil, small glue stick, dry erase marker, jumbo craft stick (15 cm), and small paper clip (3 cm); measurement recording sheet (Template) Note: Student bags contain items that are used throughout Topic B, although not all items in the bag are used during today's lesson. Collect the bags at the end of the lesson, and keep them in a safe place for future use. Also, collect the bags with centimeter cubes. The centimeter cubes are sent home for use in completing homework for today's lesson and for Lessons 5 and 6. Have students sit in the meeting area in a semicircle. T: (Hold up a new crayon.) How can we find out the length of this crayon? Turn and talk to your partner. S: Use a string. → Use a ruler. T: (Project centimeter cubes lined up in a column.) Let's find out how long this crayon is using these centimeter cubes. What do you notice about the centimeter cubes? S: They are all exactly the same size. → They have the same length. T: Since they have the same length, we can figure out how many centimeter cubes long this crayon is. Count with me as I lay down (c) 2020-2021 Great Minds PBC. All rights each centimeter cube to match the length of the crayon. (Lay out the first centimeter cube without aligning it to the crayon's endpoint.)

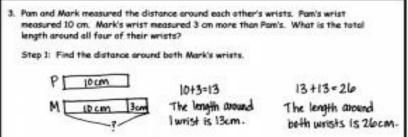


#### 2<sup>nd</sup> Grade Lesson Sequence: Prioritize most important content when customizing lessons

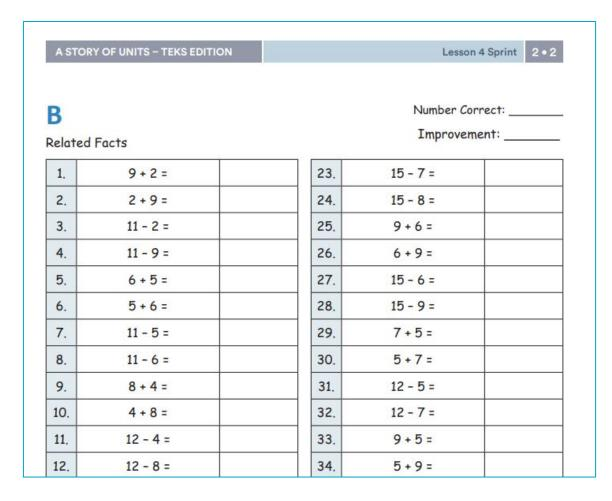
- Identify and internalize embedded scaffolds in lesson
- Ensure students have enough practice on the most important content and skills.

Select specific problems in the problem set and homework to emphasize specific skills in the lesson.





#### **Prioritize most important fluency practice**



- Should happen as short, whole group practice.
- Can be used for additional student practice
- Can utilize fluency practice from earlier grade levels and/or in intervention blocks

#### Keys to Accelerating Learning through Just-in-time Intervention

**Prioritize the most critical prerequisite skills and knowledge** students will need to access that grade level content in upcoming units.

**Diagnose students' unfinished learning** on prerequisite content. Scope and deploy pre-unit assessments, preferably utilizing curriculum-based resources.

**Integrate just-in-time lessons** and supports in the scope and sequence to address unfinished learning on prerequisite content.

**Adapt schedule** to ensure ample time to support Tier 1 scope and sequence and to provide high-leverage Tier 2 & 3 intervention blocks for additional student support.

**Train teachers and leaders to plan and execute just-in-time supports** on critical content.

Monitor your students' progress.



After you've prioritized the critical perquisite skills and content knowledge, you'll need to plan your approach to diagnosing students' unfinished learning for that prioritized set of skills and content knowledge.

- Use diagnostics from high-quality adopted materials
- · Plan to diagnose only your prioritized knowledge and skills
- Consider how much time you spend assessing your most struggling students
- Think through data you should collect

#### Use strategic assessment to diagnose unfinished learning.

#### **Assessments Should:**

- Look ahead to provide information on the skills, language, and knowledge that students need to access grade-level content.
- Be specific to each content area & units of study.
- Be embedded in the curriculum as much as possible.
- Identify and build on student's assets.

#### **Assessments Should NOT:**

- Look behind at the complete set of lost learning without attention to priority content for the upcoming year.
- Be disconnected from the curriculum or lead a teacher to break the coherence of lessons to remediate.
- Map only student's deficits, which leads to a remediation mindset.

Focus assessment on getting teachers the most actionable instructional information possible to support grade-level learning.



# Prioritize assessments that are closely connected to curriculum and classroom instruction

- Assessments that focus on the most important prerequisite content at each grade level and elevate the instructional core (teacher, student, and grade level subject/materials) are the most effective tools.
- Curriculum-embedded assessments within your system's high-quality curricular materials.

Time is precious. Assessment should focus on the instructional elements that matter most.



#### Planning to Support Just-in-Time Intervention in your System

Rather than addressing unfinished learning through "nine weeks of remediation" or some other structure that puts students in below-grade-level work, you should:

Adopt quality instructional materials and set the expectation that teachers use them. Rather than teachers spending tremendous personal time planning their own activities, support them to prepare to use the high-quality materials that you've adopted.

Build the calendar and schedule you need to help students reach the demands of grade level standards. Adjust master schedules to provide adequate time for JIT supports and additional interventions, if needed.

Train teachers and leaders on the principles and tools of JIT acceleration to ensure teachers cover prerequisite content within grade-level learning.

Monitor student progress.



#### Planning to Support Just-in-Time Intervention in your System

#### Adopt quality instructional materials and set the expectation that teachers use them.

- Evaluate quality of Tier 1 and Tier 2 & 3 instructional materials.
- Explore available quality instructional materials.
- Evaluate diagnostic tools for highest-leverage data, including screeners and available curriculum-embedded curriculum.

Build the calendar and schedule you need to help students reach the demands of grade level standards. Adjust master schedules to provide adequate time for JIT supports and additional interventions, if needed.


- Collect and evaluate master schedules
- · Begin planning and adjusting summer and fall instructional sequence

Train teachers and leaders on the principles and tools of JIT acceleration to ensure teachers cover prerequisite content within grade-level learning.

- Pilot and practice just-in-time instructional practices with a group of teachers or in a single grade-level this spring.
- Plan summer PD to ensure JIT intervention and acceleration training opportunities.
- Plan to support students at all different levels in and out of Tier 1 instruction.



### **The New Teacher Project**





### Resources

Powerpoint and other related materials

### **Contact Information**

#### **Brittnay Bailey, SRS Administrator**

brittany.bailey@alaska.gov

(907)269-6754

#### **Christy Roe, School Improvement Specialist**

christy.roe@alaska.gov

(907)269-6767

#### **Keith Kremer, Empowerment Specialist**

keith.kremer@alaska.gov

(907)269-6604

#### **Evan Hummel, Empowerment Specialist**

evan.hummel@alaska.gov

(907)269-3593

